WISE-710

ARM Cortex[™]-A9 Industrial Gatewav with 2 x LAN. 3 x COM Ports. 4 x DI/DO

NEW

Features

- NXP[®] ARM[®] Cortex[™]-A9 i.MX6 processor
- 1 GB DDR3L RAM and 8 GB eMMC storage onboard
- 10/100/1000 Mbps Ethernet ports
- CANBus with programmable bit rate of up to 1 Mb/sec
- Embedded security chip for data security
- DIO wet contact & dry contact by switch support
- Isolated protection of digital input/output
- Optional mPCIe expansion solt for wireless modules
- Operating system Linux Ubuntu 16.04 (Default) and Yocto 2.1 support
- Wide operating temperature range (-20~55°C/-4~131°F)
- Advantech WISE-PaaS/Edgelink support with more than 200 I/O drivers

Introduction

The WISE-710 industrial IoT gateway is an open platform with Cortex A9 processor, equipped with 3 x serial ports, 2 x 10/100/1000 Ethernet ports, and 4 x DI/D0 which is great solution to connect your legacy equipments to the new mesh networks. All collected data to the cloud is secured by key encryption technology from embedded security chip. With its rich I/O, and wide operating temperature design, the gateway plays a role as PLC-side protocol converter, and also data logger for multiple industrial applications.

Specifications

CE, FCC

Wall-Mount/ DIN-Rail

115.58 x 73 x 36 mm (tbc x 2.87 x 1.42 in)

LEDs for Power, Wireless, LAN, Serial

COM1 1x RS232/485, DB9, 0.15~115.2kbps

COM2 1x RS485/CANBus (by switch), 2pin, 50~921.6kbps; CANBus, 20~1000k

1 x Micro USB Host (Support flash storage)

-20 ~ 55 °C (-4 ~ 131 °F) with 0.7 m/s air flow -40 ~ 75 °C (-40 ~ 167 °F)

4-ch digital input, 4-ch digital output, isolation protection

COM3 1x RS485, 2pin, 0.15~115.2kbps 2 x 10/100/1000 Base-T RJ-45 ports

1x Full size mPICe with USB signal

Linux Ubuntu 16.04 (Default) and Linux Yocto 2.1

NXP® ARM® Cortex™-A9 i.MX6 dual-core 1.0 GHz processor

5W @ 24V_{DC} 24V_{DC} ± 20%, 0.5A

0.17 kg (0.375 lb)

8GB eMMC 1GB DDR3 RAM

1 x Micro-SD slot

voltage 2000 Vpc

WISE-PaaS/Edgelink

more than 200 drivers

3000 Tags

General

- Certification
- Mounting
- Power Consumption Power Requirements
- Dimension (W x H x D)
- **OS Support**
- Weight (Net)

System

- CPU
- Indicators Storage
- Working Memory
- SD Slot
- Real-time Clock

Communication

- Serial Port
- Ethernet Port
- USB Port Isolated DI/DO
- Expansion slot

Gateway Software

- **Application Software**
- Number of IO Tag
- Protocol Support

Environment

- **Operating Temperature**
- Storage Temperature
- Vibration During Operation
 10 ~ 95% RH @ 40 °C, non-condensing

 Vibration During Operation
 2 Grms, IEC 60068-2-64, random, 5 ~ 500 Hz, 1 hr/axis.

 Shock During Operation
 10G, IEC 60068-2-27, half sine, 11 ms duration

Ordering Information

- WISE-710-N600A
- ESRP-PCS-WISE710

Cortex™-A9 Processor, Linux Ubuntu 16.04, 2 x LAN, 3 x COM, 4 x Di/DO, 1 x mPCle WISE-710-N600A with Linux Yocto, EdgeLink 3000 Tags

Expansion Kits

WISE-710-0010A

Analog Input

- Channels
- Resolution Sampling Rate
- Accuracy
- Input Range
- Input Impedance

4 16bits Bipolar; 15bits Unipolar 10Hz (Total) with50/60Hz Rejection ±0.1% for Voltage Input; ±0.2% for Current Input 0~150mV, 0~500mV, 0~1V, 0~5V, 0~10V, ±150mV, ±500mV, ±1V,±5V, ±10V, 0~20mA, ±20mA, 4-20mA >1M Ω (Voltage), 240 Ω (External resistor for current) Scaling and Averaging

Support Data

Digital Input

- Channels
- 4 (Dry Contact) Supports 200Hz Counter Input (32-bit + 1-bit overflow)
- Supports keep/discard counter value on power-off Support inverted digital input status

WISE-710-0020A

Digital Input

- Channels 6 (Dry Contact)
- Supports 3kHz Frequency Input

Digital Output (Sink Type)

- Channel **Output Current**
 - 100 mA, At 0 -> 1: 100 us, At 1 -> 0: 100 us (for Resistive Load)
 - Supports Pules Output 5 kHz

RS-485

7, 8 1, 2

30\ Max. Load Voltage

Serial Port

- Port Number •
- Туре Data Bits Stop Bits Parity
- Baud Rate (bps) Protocol
- None, Odd, Even 1200, 2400, 4800, 9600, 19200, 38400, 57600, 115200 Modbus/RTU (Total 32 addresses by 8 max. instructions)

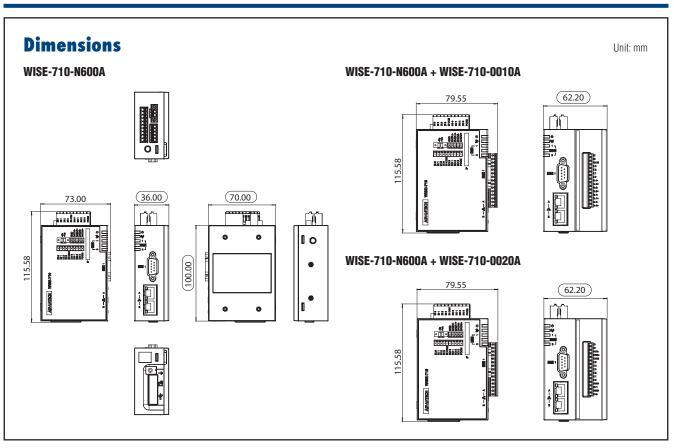
ADVANTECH IoT Edge Gateway Solution

All product specifications are subject to change without notice.





WISE-710



Optional Accessories

BLK

WiFi Solution

- 968AD00605 .
- 9656EWMG00E 1750009066-01
- 1750009036-01
- 1750008717-01

LTE Solution

968AD00589 . 1750009067-01

1750009035-01

Others

96FMMSDI-4G-ET-AT1 96FMMSDI-8G-ET-AT1

Power Supply

- 96PSD-A20W24-MM
- 1700029720-01

Power Adaptor

- XWISE-IPU15-108 .
- .
- XWISE-UKPLUG

LTE Module, Global Band

Dipole Ant. LTE 1.5/2dBi SMA/M BLK 144 (TELEC Certified) Cable Ant. SMA/F-BH MHF1/113 BLK L100mm

WiFi Module, 802.11 a/b/g/n (2.4&5GHz), BT5, 1T1R Half-size to Full-size Mini PCIe Bracket Pack Dipole Ant. 2.4G WIFI 2.05dBi SMA/M-R RG178 BLK Cable Ant. SMA/F-R-BH MHF1/113 BLK L100mm Support 5G Band, Dipole Ant. D.B 2.4/5G WIFI 3dBi SMA/M-R

ATP 4G MICRO SD CARD I-GRD SLC(G) ATP 8G MICRO SD CARD I-GRD SLC(G)

A/D 100-240V 20W 24V MDR DIN RAIL M cable AC CONN 3P 183cm

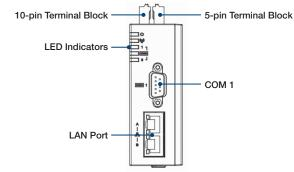
110-220V AC Adaptor, US AC Plug

XWISE-AUPLUG

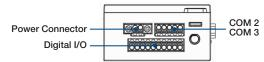


AU Type Plug for XWISE-IPU15-108 EU Type Plug for XWISE-IPU15-108 UK Type Plug for XWISE-IPU15-108

Front I/O View



Top I/O View



Underside I/O View

